Annual Report to the University Community: President's Address to the Faculty Senate





Tuesday, September 11, 2012





A Summer of Progress





College Town




Health Sciences Center for Computational Innovation





Golisano Children's Hospital






Inside O'Brien Hall












Jackson Court



New Pedestrian Bridge



Speegle-Wilbraham Aquatic Center



Soccer Field Expansion





New Lighting at Fauver Stadium





Tower's Field – New Synthetic Turf



The Flats at Brooks Landing



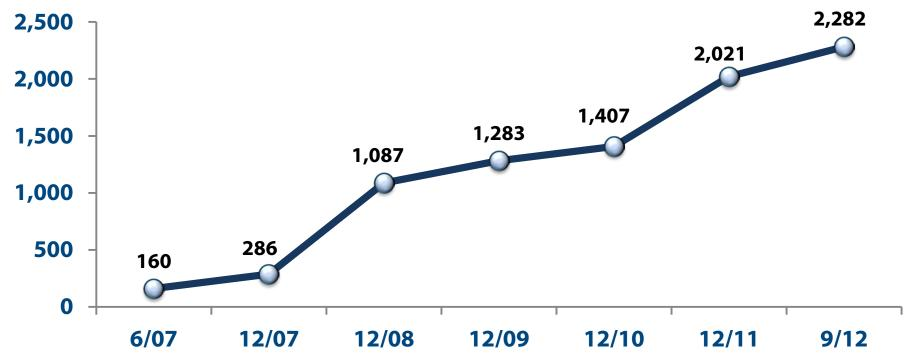


Advancement Total Contributions (In Millions)



George Eastman Circle Membership





San Francisco Regional Cabinet





The MELIORA CHALLENGE

THE CAMPAIGN *for the* UNIVERSITY OF ROCHESTER





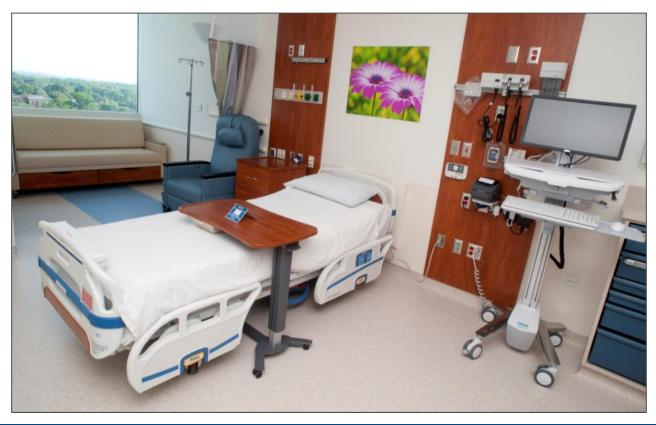


Advanced Technology. Exceptional Care.



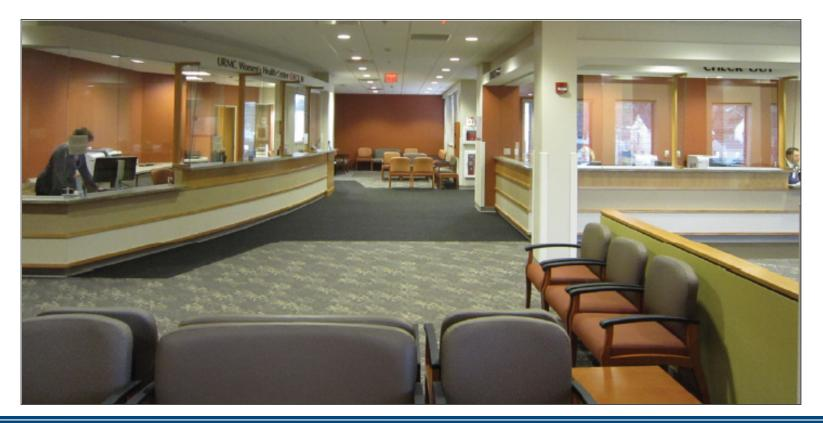


Wilmot Cancer Center – New Patient Room





Women's Health Center



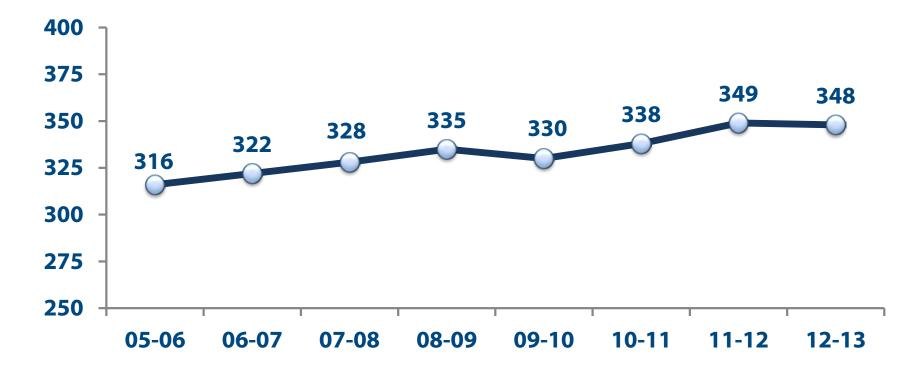


College Admissions Data

Admission Year:	2005	2009	2011	2012
Applicants	11,293	12,111	13,672	14,788
Final Admission Offers	5,380	4,637	4,942	5,382
Enrolled	997	1,080	1,152	1,235*
High School GPA	3.56	3.72	3.81	3.81*
Two-score SAT	1304	1330	1344	1358*

* Estimate

College Faculty Size



Ronald Rettner Hall for Media Arts & Innovation





Worldwide Universities Network






New Higgs Boson Discovery



Regina Demina







Carl Hagen



Raymond F. LeChase Hall



Centennial Sculpture Park





Eastman and RocMusic





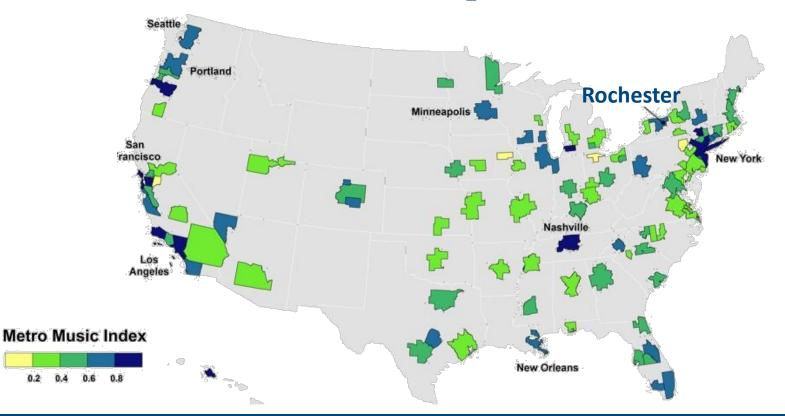








The Nation's Top Music Cities





0.2

Simon School of Business

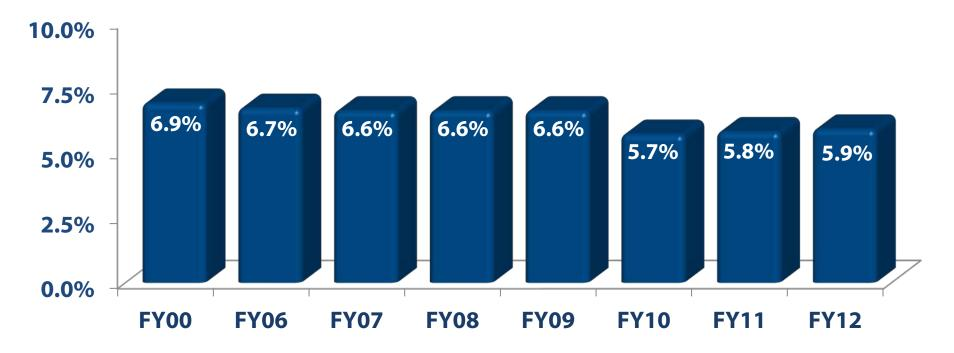
Full-Time Entrants by Program:	2006-07	2007-08	2008-09	2009-10	2010-11	2011-12	2012-13
MBA - Sept. cohort	98	110	118	123	119	99	107
MBA – Jan. cohort	52	55	62	69	59	43	43
MS Accountancy	11	16	10	14	20	22	35
MS Finance	-	3	40	49	72	122	143
MSBA Marketing	-	16	8	16	23	35	35
MSBA General Mgmt.	-	5	0	1	8	10	8



Lindsay Wahl, Sarah Nevarez, & Bridget Hughes



University Endowment Draw (% of Five-Year Average)



Endowment and Similar Funds (In Billions)



Budget Control Act



Farewell to Ralph Kuncl





New Senior Leadership Structure





Peter Lennie

Robert Clark



Kathy Rideout Named Dean






Mary Ann Mavrinac



William Calnon



Sue Stewart Announces Retirement



PRism Awards





FUTURITY

EARTH & ENVIRONMENT

HEALTH & MEDICINE

SCIENCE & TECHNOLOGY SOCIETY & CULTURE

SEARCH FUTURITY

GO

Research news from top universities in the US, UK, Canada, and Australia

Sign Up

DAILY E-NEWS

Email Address

Punch test shows brain differs in karate masters UCL (UK) - Karate experts have distinctive features in their brain structure that could be linked with their ability to punch powerfully at close range.

Read more ...

AUGUST 16TH, 2012 | COMMENTS





Grades suffer when kids have achy teeth



Brain areas us 'proper'








brain



can shrink your motio under





Georgia Tech

MEDIA PARTNERS

Spring BUZZ



CLASS CLASS

Follow @UofR to

#UR2012

Inside

o the Class of 2012 ommencement Ceremony Guide Lass of 2012 Profile aculty and Student Innors.

Commencement Speake

The Gowns

Things to D

b Series Burz and

Welcome to Spring Buzz, a publication celebrating commencement at the University of Rochester.

Produced by University Communications, Spring Buzz provides information on commencement festivities, spotlight notable students and faculty, and offers a bidiverse. I solve for exercise control of the second students of the second studentstudents of the second students of the second students of

ilso available starting on page 24.

Rochester Class Inadern Scott Strenger 112 working with Aumni Feations and the 201. Class Council, plan to count a similar mosaic onto a jugaw puzzle mort agi we piecers to each classmate. Class nearbers will be asked to "rebuild" the puzzle her they return for resalions. Learn more evaluations. Learn more at www.rochester.edul pr/Review.

WHERE HERE AND A DESCRIPTION OF A DESCRIPT A DESCRIPTION OF A DESCRIPTIONO OF A DESCRIPTION OF A DESCRIPTIONO OF A DESCRIPTIO

Congratulations!

The Office of Alumni Relations is here to help you stay connected to your alma mater and each other.

Continue your relationship with the University of Rochester by:

Joining us on Linkedin.

Become a member of the University of Rochester Alumni group.

•Following us on Facebook.

"Like" the University of Rochester Office of Alumni Relations page at www.facebook.com/URAlumniRelations.

Attending an alumni event.

Check out our regional events calendar at www.rochester.edu/alumnievents.

•Returning for Mellora Weekend, October 11-14, 2012.

Visit www.rochester.edu/melioraweekend for a schedule of events.



Alumni Family!

A Portable *Rochester Review*

E-Books Rochester Review

> September – October 2012 Vol. 75, No. 1

iPad/iPhone Kindle Nook



Faculty Diversity Trends

	Fall 2006		Fall 2007		Fall 2008		Fall 2009		Fall 2010		Fall 2011	
	Total	% of Total										
Underrepresented Minorities	37	2.6%	41	2.8%	52	3.2%	52	2.9 %	62	3.3%	66	3.5%
Women	411	28.6%	439	29.5%	496	31.0%	491	31.3%	520	31.7%	613	32.2%

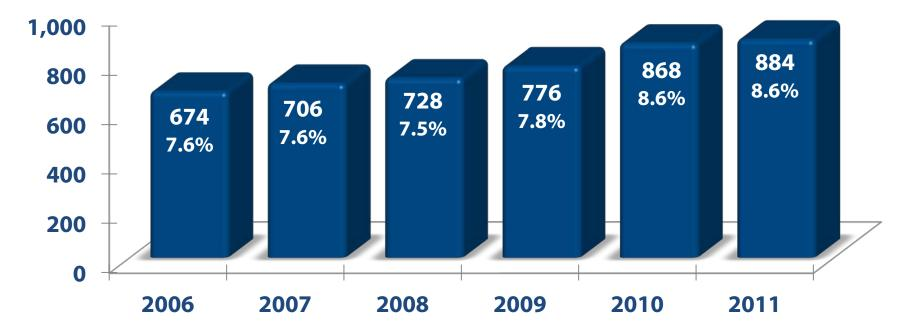


Staff Ethnicity Trends: Pay Grade 50 & Above

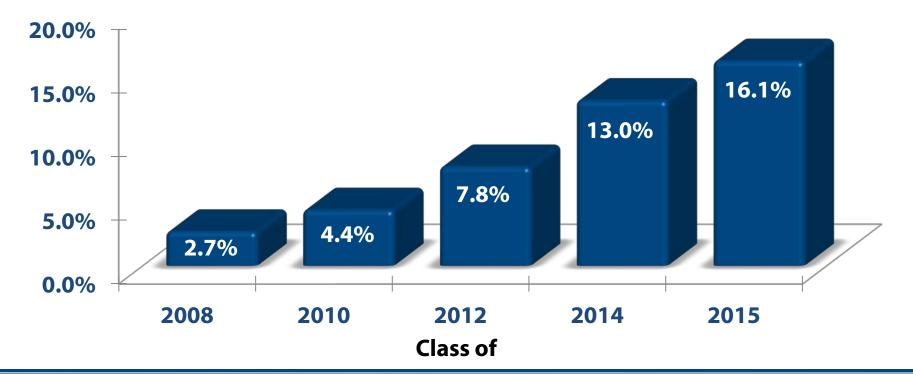
	Fall 20		Fall 2006 Fall 2007		2007	Fall 2008		Fall 2009		Fall 2010		Fall 2011	
		Total	% of Total	Total	% of Total	Total	% of Total	Total	% of Total	Total	% of Total	Total	% of Total
Un	derrepresented Minorities	181	5.1%	230	6.1%	256	6.4%	271	6.6%	312	7.3%	315	7.2%



Student Ethnicity Trends: Underrepresented Minorities



Freshman International Students: Arts, Sciences and Engineering



Kearns Center: Upward Bound



Director - Susan B. Anthony Center



Catherine Cerulli



Fisher v. University of Texas



The Transformation of the Finger Lakes



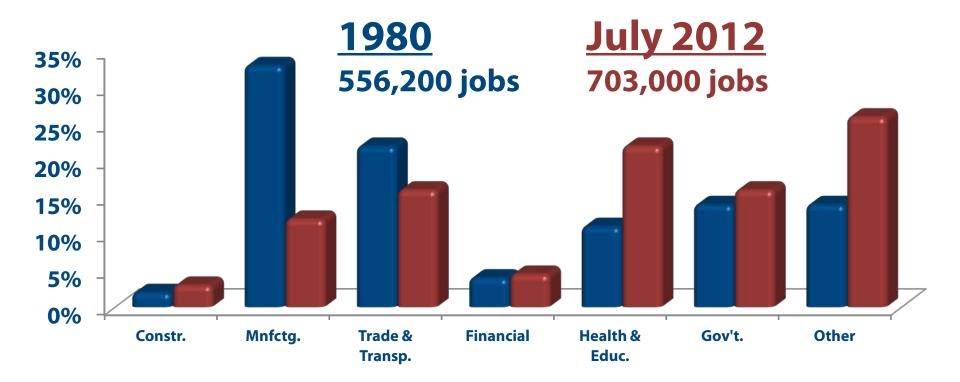








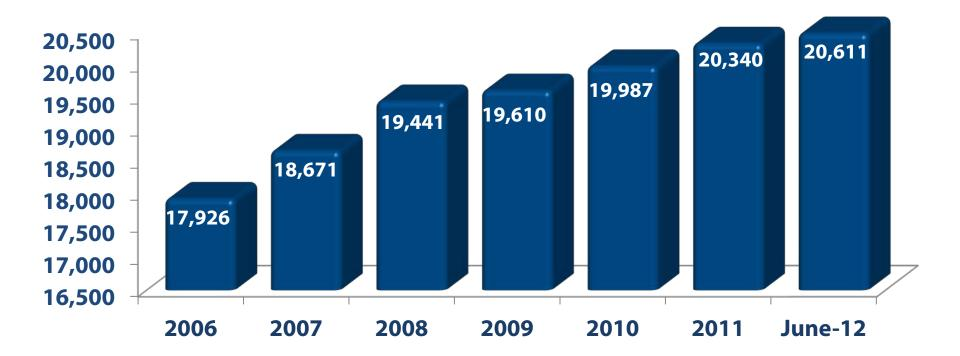
Finger Lakes Region Employment




Private-Sector Job Growth (July 2011 – July 2012)

Change in Private Sector Jobs	NET	%		
United States	+1,941,000	+1.8%		
New York State	+123,400	+1.7%		
Upstate, NY	+26,600	+1.1%		
Rochester, NY	+8,900	+2.1%		

Full-Time Equivalent Positions




A Vital Cornerstone





Our Impact on the Community

- 47,000 jobs
- Approximately 9% of total employment
- \$2.4B in wages
- \$143M in sales, personal income, and local property taxes



Beyond Job Creation

Health Care in our Community

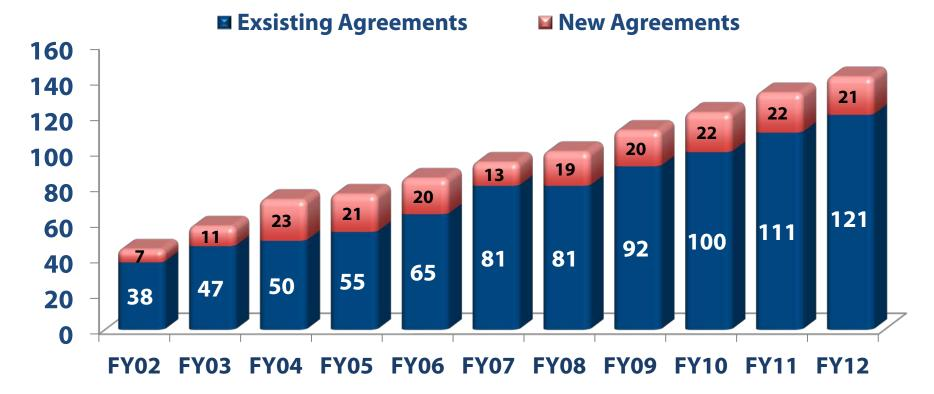


Scholarships through the Rochester Promise




Every child is a work of art. Create a masterpiece.

University-Licensed Technologies




Danny Wegman



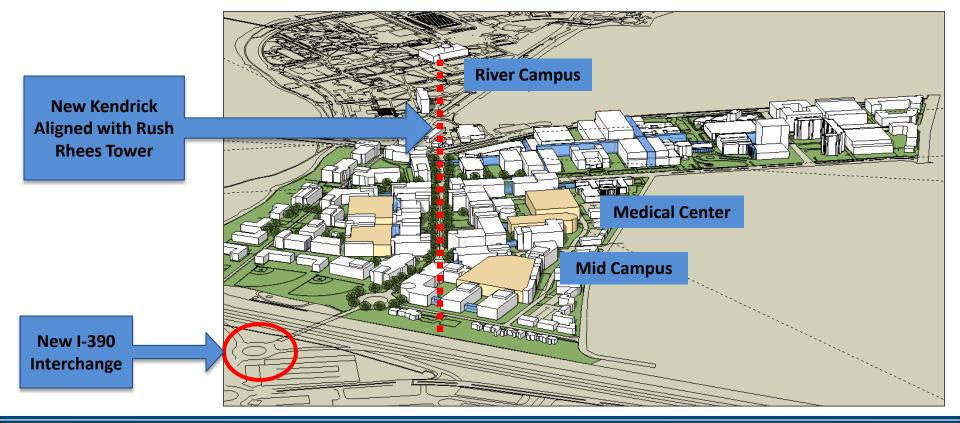


Finger Lakes Funding



Awarded \$68.8M For **93 Projects**

I-390/Kendrick Road Interchange



Round Two

\$220M + \$530M in State Agency Funds

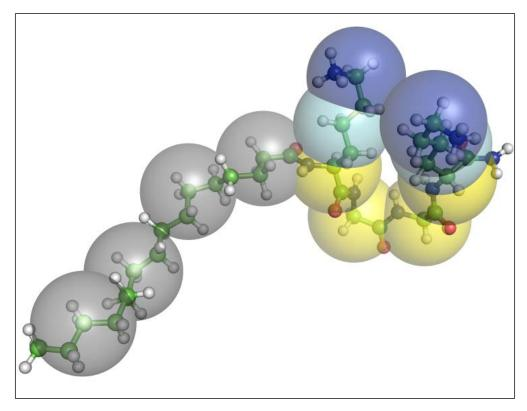




Eastman Business Park



Supporting High Performance Computing





A Vision of College Town











Our Culture is Different



University of Virginia President Teresa Sullivan





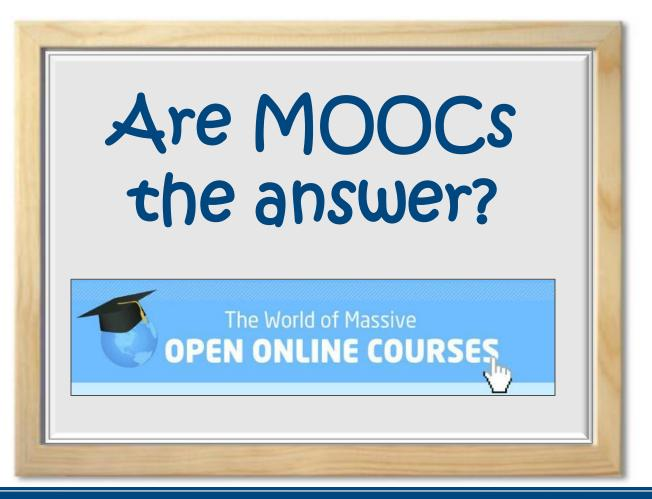
AAU Leadership Turnover

Year	Public		Private	
	Number	Percent	Number	Percent
2008-09 to 2009-10	7	20.0%	2	7.7%
2009-10 to 2010-11	3	8.6%	1	3.8%
2010-11 to 2011-12	7	20.6%	1	4.0%
Pending	5	14.7%	3	12.0%
TOTAL:	22		7	




Addressing A Changing Landscape







Success in Professional Schools





2012 U.S. News & World Report Survey



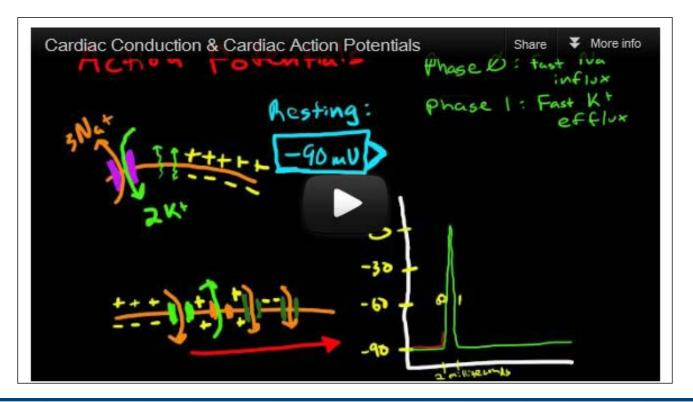









SON Online Course: Video Posting







Our Approach to Online Education


- Any new online education endeavor must be developed in coordination with relevant faculty and schools.
- Online education should have quality on a par with in-class courses.
- Online education must be financially sustainable.

Total and Online Enrollment: Degree Granting Postsecondary Institutions

Fall	Total Enrollment	At Least 1 Online Course	Online Enrollment as % of Total Enrollment
2002	16,611,710	1,602,970	9.6%
2006	17,758,872	3,488,381	19.6%
2007	18,248,133	3,938,111	21.6%
2008	19,102,811	4,606,353	24.1%
2009	19,524,750	5,579,022	28.6%
2010	19,641,140	6,142,280	31.3%

Clay Christensen

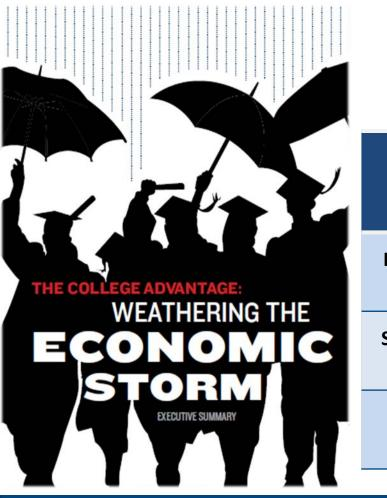




Realities of Higher Education Today



"We anticipate an ongoing bifurcation of student demand favoring the highest quality and most affordable higher education options."



Job Change: Recession to Recovery

Educational Attainment	Dec. 2007 to Jan. 2010	Jan. 2010 to Feb. 2012	Net Change 2007–2012
High school or Less	-5,611 ,000	-230,000	-5,841,000
Some College/ Associate's	-1,752,000	1,592,000	-160,000
Bachelor's or Better	187,000	2,012,000	2,199,000

Our Commitment to Academic Excellence





Contextual Changes Since 2008

- Continued pressure to limit tuition growth
- Likely decline in future federal research funding
- Uncertain support for Graduate Medical Education at teaching hospitals

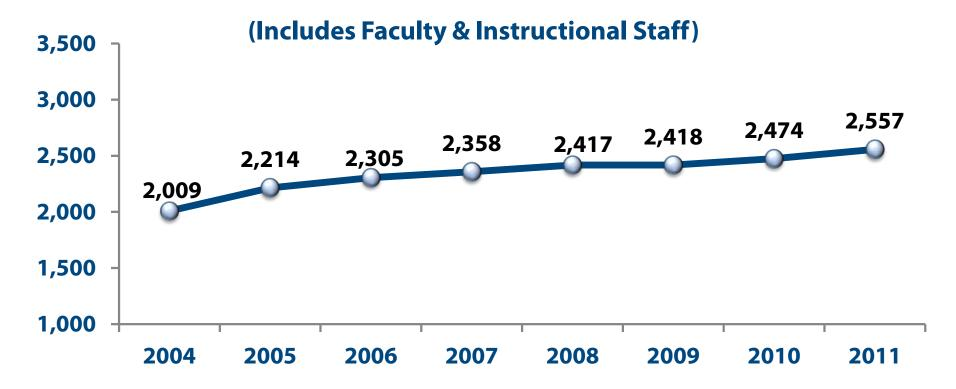
Responses to the Challenges

- Improved/more efficient use of facilities
- Enrollment growth
- Increased cost-sharing with employees
- Innovation in growth of research-related revenue streams

Normalized Federal Research Funding

Institution	Norm Rank (By Faculty Size - FY10)	\$ Rank
Johns Hopkins University	1	1
California Institute of Technology	2	29
University of California-San Diego	3	7
Washington University in St. Louis	4	16
Stanford University	5	5
Duke University	6	12
University of Washington	7	2
University of Pennsylvania	8	4
Massachusetts Institute of Technology	9	18
Yale University	10	15
University of Pittsburgh	11	6
Columbia University	12	8
University of Rochester	13	33
University of Alabama at Birmingham	14	32
Georgia Institute of Technology	15	26

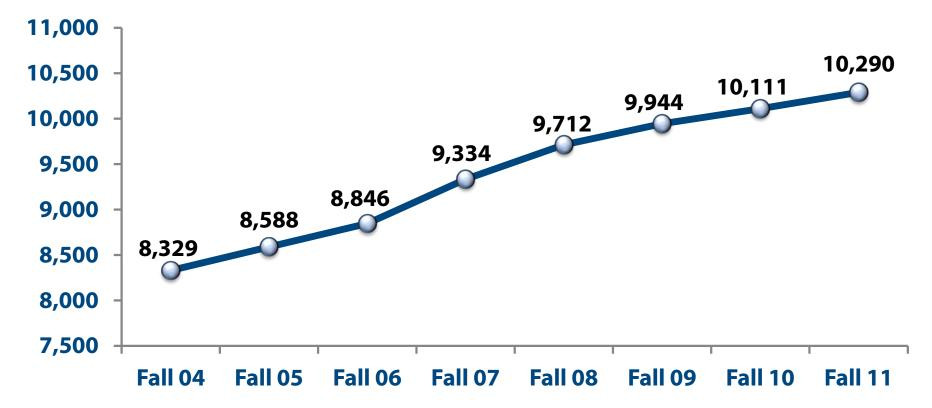
University Faculty Size



John H. Werren: Nathaniel & Helen Wisch Professor of Biology



University Enrollment



Scholarships and Other Aid






Major University Facilities Projects

PROJECT	Cost (Millior	ns) FY Completion	
IN PROGRESS			
Cancer Center Vertical Expansion, Phase I	\$ 59	2013	
Dennis O'Brien Undergraduate Residence Hall/Thomas Jackson Court	17	2013	
Raymond F. LeChase Hall (Warner School)	24	2013	
PLANNED			
New Digital Media and Innovation Center	\$ 13	2014	
Golisano Children's Hospital at Strong Tower Project, Phase I	145	2015	
New Electrical Substation, Phase I		2015	
Middle Campus Chilled Water Expansion, Phase I	19	2015	
MAJOR PROJECTS (Completed, In Progress, Planned)	20		
TOTAL CUMULA	\$662M		



New Programs





Administrative Costs

"This is a very low percentage and it is the lowest administrative rate we've seen at any of the major research universities we work with."

~ Vickie Veley Attain

The Medical Center





School of Medicine & Dentistry





School of Nursing



Arts, Sciences & Engineering



Eastman School of Music



Simon School of Business





Warner School of Education









The University of Rochester salutes our alumni who have contributed to NASA and the United States of America's space program.

David L. Aronstein Petar Arsenovic John Bartlett Bacon Holly Bender Elizabeth Bever David A. Bittker John H. Boeckel Ernest David Buchanan Robert Mark Candey William Peter Chu Thomas H. Chyba William Stanley Clement **Timothy James Collins** Arthur John Decker Shawn David Domagal-Goldman Sanghamitra Baneriee Dutta Julian Manly Earls Ron Eng Lee Daniel Feinberg David B, Fenn Cory Nitsch Finn Jeffrey Lynn Frank

Mark E. Giuliano Joseph H. Goad Robert Haddon Carolyn Ruth Harden Harold J. Hicks Joseph Michael Howard Walton L. Howes Janice Lillian Huff Richard Lawrence Jaffe Thomas Sturdevant Johnson John Dennis Johnston Harrison Price Iones Ralph A. Kahn Daniel Norman Koharski David Albert Kubalak Joel Benjamin Lachter Ioel Benjamin Lachter Blair Frederic Lewis Alan Derek Little Mary-Kae Lockwood William Samuel Luck, Jr. Richard Gary Lyon Roy A. Maizel

Christopher Garrett Mason Lemuel Edward Mauldin William E. McKissock Peter O. Minott Jeffrey Scott Newmark Lester D. Nichols David Paul Noren Tomoya Thomas Ochinero Stephen B. Pakula Gary L. Russell John B. Schutt Marc Siegel Bart Alan Singer David D. Smith William Tyler Stevens Ian Edward Stockdale Tod Eric Strohmaver John C. Vernaleo William J. Webster Christine Wilmot Lo-I Yin David Eugene Zissa

Learn, discover, heal, create and make the sector ever better.

