## Organizing Courses Using Learning Modules

#### Lisa Brown, EdD

Assistant Director
University IT & URMC Institute for Innovative Education

#### Ann Giralico Pearlman, MA

Learning Management Support Specialist University IT

## Learning Objectives Participants will be able to...


- Understand the rational behind University Blackboard Template
- Understand the value of a well organized course
- Develop Learning Modules
- Review the course from the student view

## Course Design and Student Expectations Familiarity in the classroom



### Tradition Instruction/Tools





Course Home Page



**Read Me First!** 

#### Welcome to Template for Courses updated 2020

This course is designed to introduce you to a variety of new media technology tools being used in elementary, middle, and high school classrooms. I am looking forward to our time together, in this course.

Hello Demo5 Student5

#### To start this course:

Review the Video Introduction to the Course - in Meet the Faculty.

Review the syllabus and course schedule.

Complete the Icebreak Assignment - "Meet Your Classmates".

Go to Learning Modules and review the Course Overview and Introduction.

March 17, 2021



**Meet the Faculty** 

Access to 1

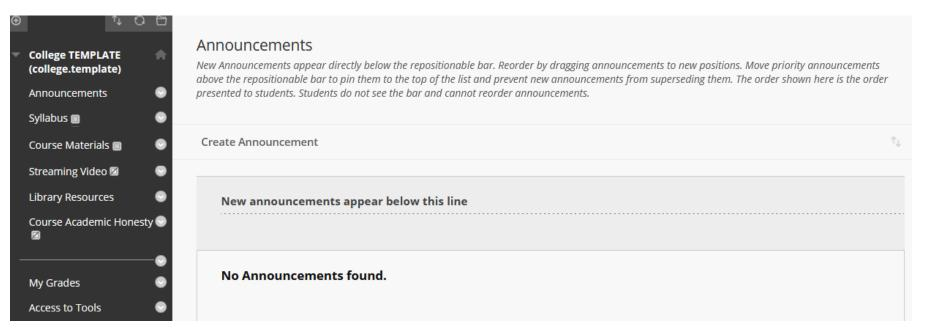
Student Support

Student Resources

Calendar

My Grades

### WHY THE TEMPLATE





#### Course Home Page



#### **Read Me First!**

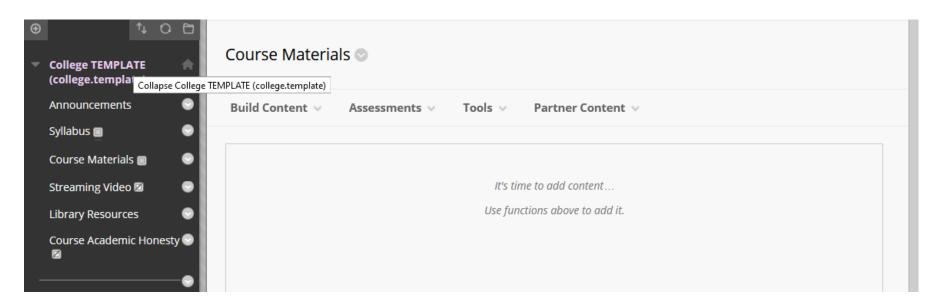
#### Welcome to Structured Template for Courses updated 2021

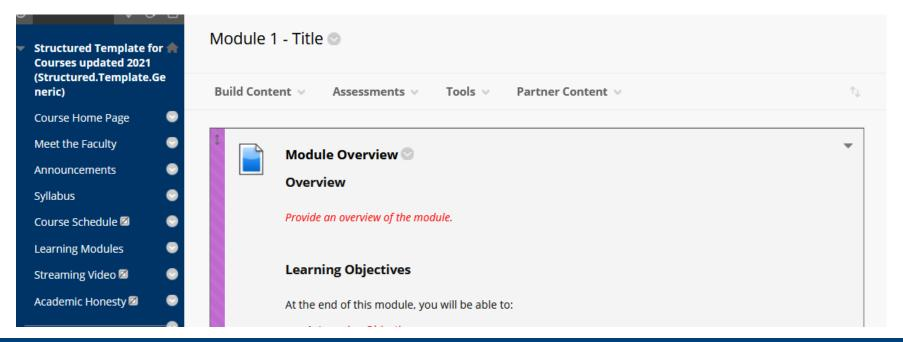
The course name above is automatically pulled from the course name in Blackboard.

Use this space to provide guidance to students on what to do during different periods of your course.

For example, at the beginning of the course, welcome them and tell them how to get started.

Hello M Brown




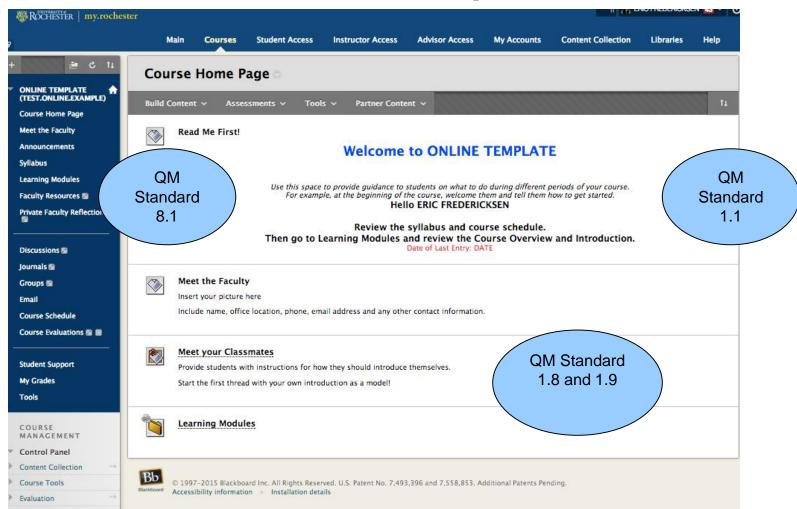


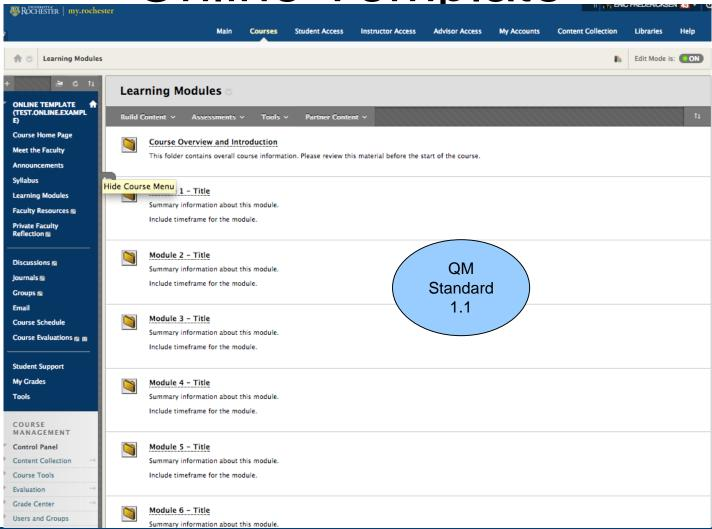
## **Quality Matters**

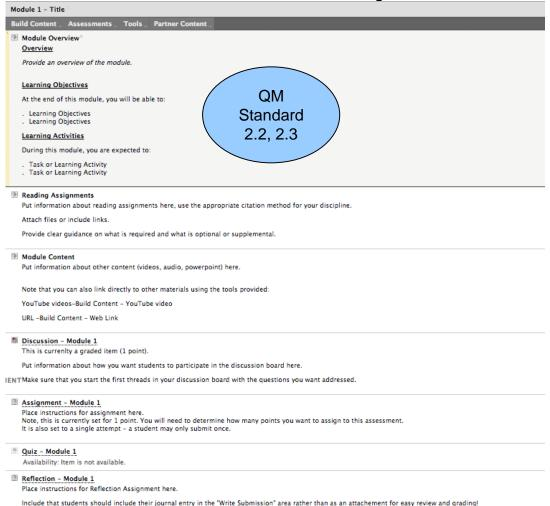


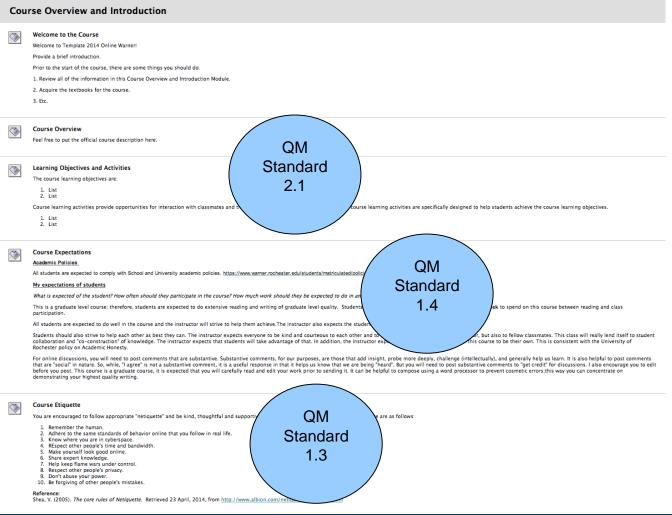
- A national program focused on quality online course design
- www.qualitymatters.org
- A rubric with categories that include:
  - Course Overview and Introduction
  - 2. Learning Objectives
  - 3. Assessment and Measurement
  - 4. Instructional Materials
  - 5. Learner Interaction and Engagement
  - 6. Course Technology
  - 7. Learner Support
  - 8. Accessibility

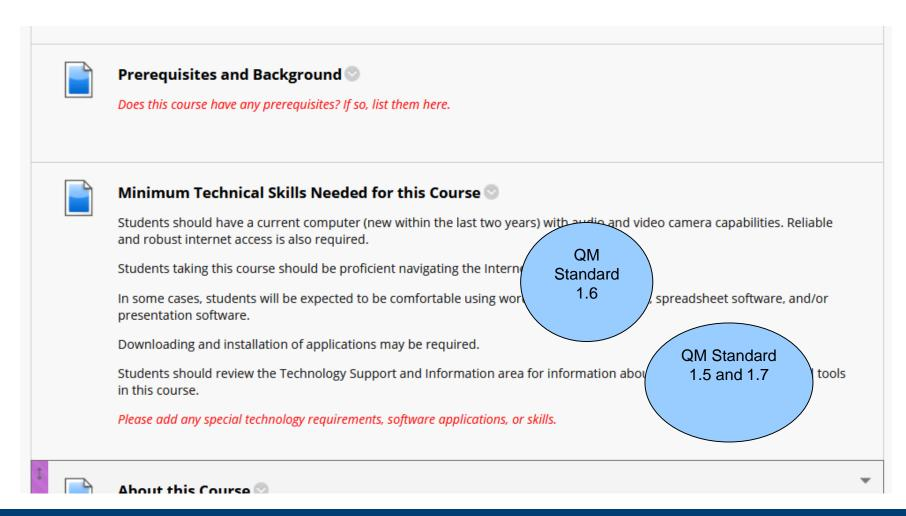


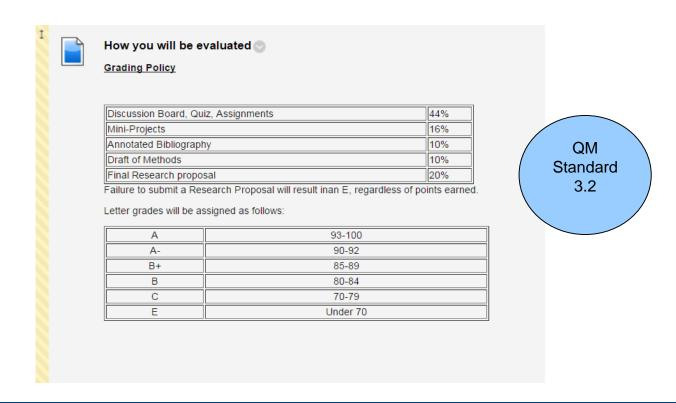






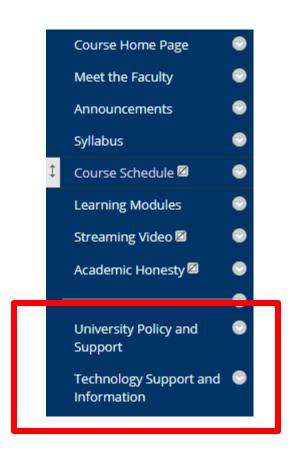






### **NEW SECTIONS**

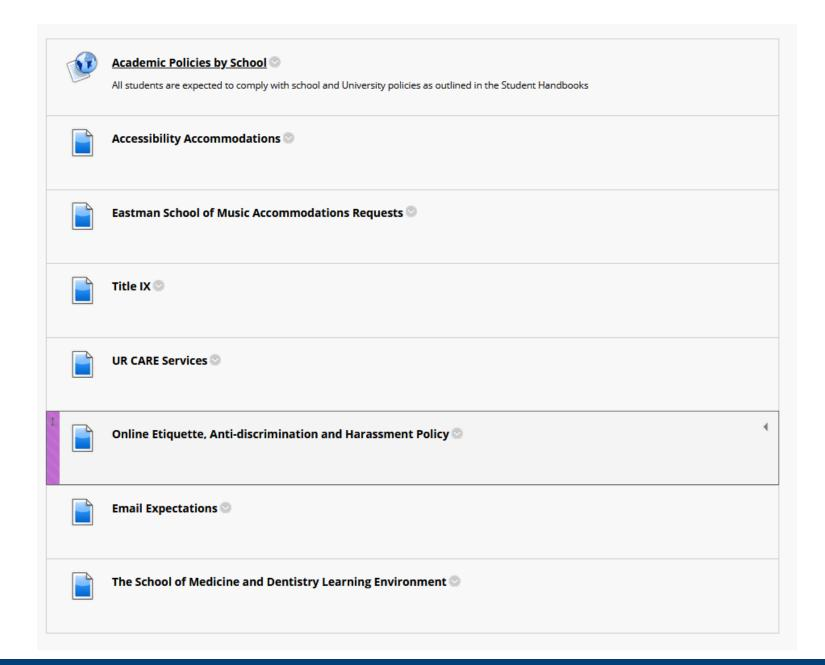
## New Areas in Menu

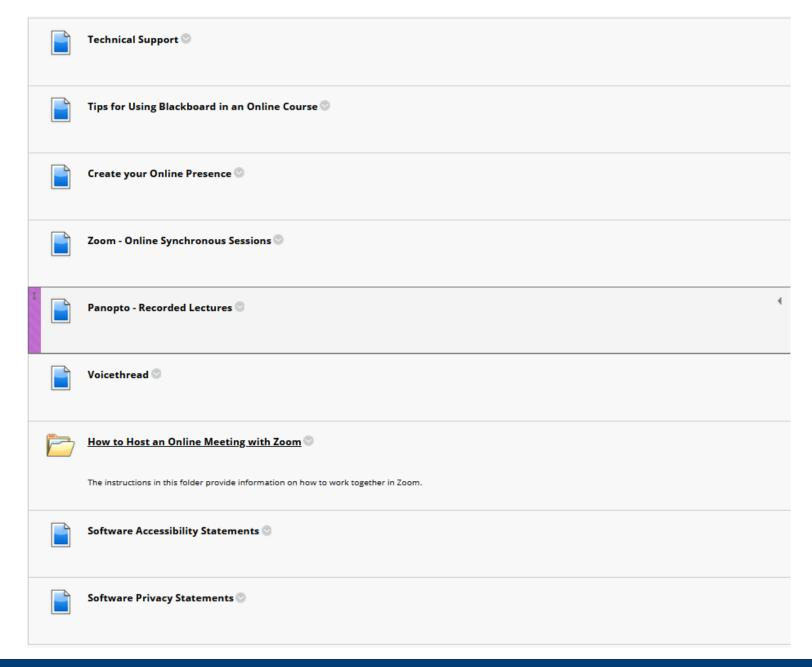


Pulled Content from Course Overview and Introduction

Easier for students to find University policy links

Quick access to Technology support information





## Learning Modules



#### **Module/Week 1 - Course Overview - Icebreaker**

Week 1 Date: to - from



#### **Module/Week 2 - Digital Literacy**

Week 2 - Date to from



#### **Module/Week 3 - Integrating Technology into a Unit of Study**

Week 3 Date to from

## Included Learning Modules

- Module/Week Overview
- Reading Assignments
- Module Content
- Learning Activities
- Ask a Question

## "Develop a Clear, Consistent Structure"

https://www.insidehighered.com/digital-learning/advice/2017/03/15/4-expert-strategies-designing-online-course



#### Module Overview

#### **Overview**

Provide an overview of the module.

#### **Learning Objectives**

At the end of this module, you will be able to:

- 1. Learning Objectives
- 2. Learning Objectives

#### **Learning Activities**

During this module, you are expected to:

- 1. Task or Learning Activity
- 2. Task or Learning Activity

QM Standard 3.4 & 3.5

#### Module/Week Overview

#### This weeks lessons and activities:

(As shown in "About This Course Video," each Learning Module in the course will have a similar layout inclu

QM

Standard

2.4

#### **Learning Objectives**

At the end of this module, you will be able to:

- Research educational websites and listserves on the topic of digital literacy
- Meet classmates to prepare for group activities

#### **Learning Activities**

To get the course started, in this Module 1 please complete the following three assignments:

- Complete the Syllabus Course Overview Quiz
- Complete the "Getting to know you" Ice Breaker Activity
- · Visit, review, and register for the listed educational websites/listserv's, and to write a " minute paper" fi
- Complete and submit all assignments by the due dates specified on each

Also, next week we will be reading chapters from the course text and working in teams on a course Wiki (a Module 2 for specific instructions.

#### **Graded Items**

Class Participation - ice breaker 2.5 points

Minute Paper Essay 2.5 points





#### Reading Assignments

Availability: Item is hidden from students.

Put information about reading assignments below, use the appropriate citation method for your discipline.

Attach files or include links.

Provide clear guidance on what is required and what is optional or supplemental.



#### Reading Assignments 🛇

Attached Files: 📋 Educause 7 Things Know Wikis.pdf 💮 (76.953 KB)

Prensky - Digital Natives, Digital Immigrants - Part1.pdf (128.377 KB)

QM Standard 4.1

#### Read:

• Chapters 1 -7 required class text - *Understanding the Digital Generation: Teaching and Learning in the New Digital Landscape*,

Jukes, I., McCain, T. & Crockett, L. [2010]

• Attached Articles:

QM Standard 4.3

- Educause 7 Things to Know about Wikis
   (7 Things You Should Know About Wikis, 15 July 2005, library.educause.edu/resources/2005/7/7-things-you-should-know-about-wikis.)
- Prensky Digital Natives, Digital Immigrants Part1
   (Prensky, M. (2001), "Digital Natives, Digital Immigrants Part 1", On the Horizon, Vol. 9 No. 5, pp. 1-6. <a href="https://doi.org/10.1108/10748120110424816">https://doi.org/10.1108/10748120110424816</a>)



#### Module Content

Availability: Item is hidden from students.

Put information about other content (videos, audio, powerpoint) below.

Note that you can also link directly to other materials using the tools provided:

- YouTube videos -> Build Content YouTube video
- URL -> Build Content Web Link
- Panopto Videos -> Tools Panopto video link (More information about Panopto <a href="https://tech.rochester.edu/services/panopto/">https://tech.rochester.edu/services/panopto/</a>)



#### Module/ Week 1 - Video to View

The videos in this folder and the following URL links discuss the theory of digital natives/digital immigrants. You will be using for this weeks wiki assignment, detailed below, and to meet address the weeks learning outcomes.

QM Standard 4.2

recordings

QM Standard 4.5

<u>ital natives and digital immigrants — how are they different</u> 💟



#### Entering Digital Renaissance, the digital natives (r)evolution | Eric Rodriguez | TEDxLiège 💟



Watch Video

Entering Digital Renaissance, the digital natives (r)evolution | Friend driguez | TEDxLiège

Duration: 15:58

User: n/a - Added: 5/4/16

QM Standard 4.4



#### Learning Activities

Availability: Item is hidden from students.

Include links to your various Learning Activities below. These can include:

- Blackboard discussion board
  - Link at Tools -> Discussion board.
  - More information about Blackboard discussion boards <a href="https://tech.rochester.edu/services/blackboard-discussion-boards/">https://tech.rochester.edu/services/blackboard-discussion-boards/</a>
- Blackboard "Assignment" where students make a submission
  - Link at Assessments -> Assignment.
  - More information about assignments <a href="https://tech.rochester.edu/blackboard-assignments/">https://tech.rochester.edu/blackboard-assignments/</a>
- Blackboard Test/Ouiz
  - Link at Assessment-> Test.
  - More information about Blackboard tests <a href="https://tech.rochester.edu/tests-and-surveys-in-blackboard/">https://tech.rochester.edu/tests-and-surveys-in-blackboard/</a>
- Blackboard Journal
  - o Link at Tools -> Journal.
  - More information about Blackboard journals <a href="https://tech.rochester.edu/blackboard-blogs-and-journals/">https://tech.rochester.edu/blackboard-blogs-and-journals/</a>
- Voicethread activity
  - Enable under Customization, Tool Availability
  - Link at Tools -> Voicethread
  - More information about Voicethread https://tech.rochester.edu/services/blackboard-voicethread-discussion-board/



#### Assignment Instructions Wiki PT 1 - Digital Natives/Immigrants

EDI 581 Module 2 Assignment:

Digital Natives and Immigrants Fact or Fiction, or Somewhere In-Between: a Wiki Collaborative Writing Pro-

Required text chapters to read: Understanding the Digital Generation chapters 1-7, and read/view additional material in the

The class text, Understanding the Digital Generation, academic articles and video interviews in the course folders present a picture of the theory of digital natives/students and di first presented his study and concept of Digital Natives, Digital Immigrants in 2001. Since his study was presented, there has been newer research findings that are either in agree research and create an annotated bibliography knowledge base of your findings.

QM

Standard

5.1

Throughout the course, you will be working with your team to summarize the required readings and find supporting or contrasting studies/presentations on the concept of the dig research repository that looks at contrasting points of view. The module also has articles and videos from experts in the field for further reference, which are not required or shou

Definition of Wiki:

- 1. Noun, plural wikis. (Sometimes initial capital letter) a website that allows anyone to add, delete, or revise content by using a web browser.
- 2. Also called wiki engine, wiki application. The software used to create a wiki.

What you will be doing:

For each reading assignment in this course, you will be using Google Docs to create a collaborative Wiki space with your team members. These Wiki's will be a way to share you

1. Assignment steps to creating your informational team Wiki: (Note: Writing should be without grammatical and spelling errors, and citations must be in APA style.)

Standard 5.2 & 5.4

## UNIVERSITY of ROCHESTER

QM



#### **Ask a Question**

Use this space to ask a question at any time during the course. By asking your question here, your classmates can benefit from the answers as well.

Be sure to check here to see if the question you want to ask has already been asked and answered.

Please email the instructor directly for any questions regarding grades or personal issues.

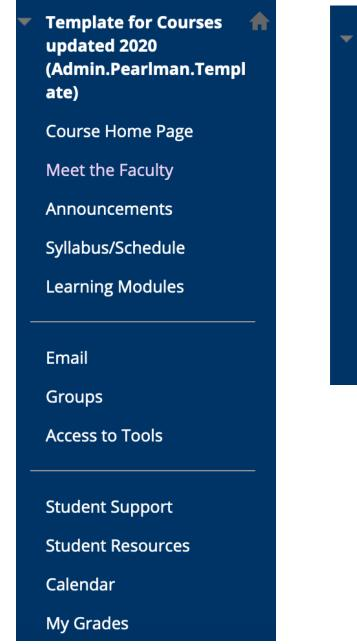
Raise your hand: Ask a question

Many times, students have similar questions and find it helpful to have a place to post a question or look to see if others are looking for the same answer. Please post any question about the course here. Also, feel free to answer any question you feel comfortable sharing.

> Thread Actions Collect Delete Date Thread 6/20/17 2:29 PM Module 5 Flipped Learning Question 6/16/17 11:43 AM Voice Thread Question Google Docs Module 2 Question 6/9/17 4:42 AM 6/6/17 4:53 PM Annotated Summary for WIKI?

22

## Forum: Ask a Question Forums are made up of individual discussion threads that can be organized around all replies to it. When you access a forum, a list of threads appears. More Help Create Thread Subscribe





### Online Class Management Tips

- Course Design
  - Learning Objectives and Outcomes
  - Assessments
  - Assignments
  - Technology Integration to Achieve Learning Outcomes
- Don't
  - Overwhelm yourself make the course manageable
- Development Process: You are not alone
  - Curriculum/Design support > Instructional Designer
  - Blackboard support > University IT

## THANK YOU QUESTIONS?

## More Workshops

http://rochester.edu/online-learning/index.html

- Learn more about Perusall
  - Dates: Friday, April 16, 12 noon
- Voicethread Assignment Feature Changes
  - Dates: Friday, April 30, 12 noon

## Video Tutorials

 http://rochester.edu/onlinelearning/disruption/index.html