Poll Everywhere

Eric Fredericksen, EdD

Associate Vice President for Online Learning Professor in Educational Leadership

Lisa Brown, EdD

Assistant Director
University IT & URMC Institute for Innovative Education



Learning Objectives Participants will be able to...

- Describe how and when to use Poll Everywhere
- Create a University of Rochester Poll Everywhere Account
- Describe the Different Activity Types
- Create an Activity
- Present from the Web
- Add Poll Everywhere to Powerpoint
- Present from Powerpoint

HOW AND WHEN TO USE POLLING

Benefits to Poll Everywhere

- Engage students in your class
- Students can participate from any web browser or a mobile app
- University license
 - Unlimited participants
- Integrated with University authentication
- No cost to student

Polling can be used...

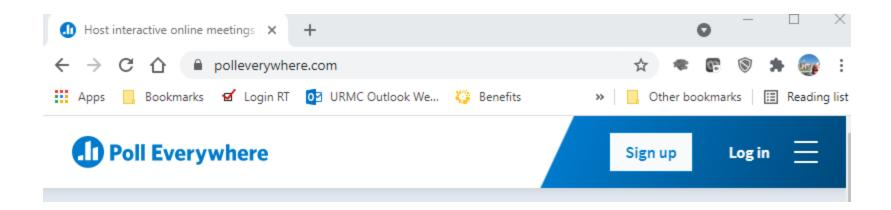
- In-person classroom
- Synchronous Zoom session
- Asynchronously

At any event (does not have to be a class)!

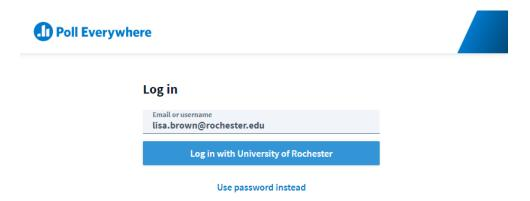
CREATE POLL EVERYWHERE ACCOUNT AND/OR LOGIN

Create your Account or Log in to Existing

- Go to http://www.polleverywhere.com
- Click Log In

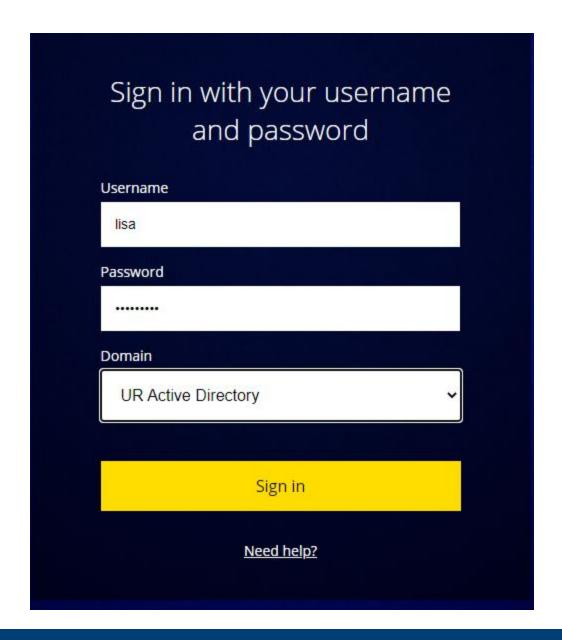


- Provide your Rochester email address
- Click Next
- Click Log in with University of Rochester



Authenticate

- Log in with either your UR or URMC AD Account
- DUO required if not on campus or VPN



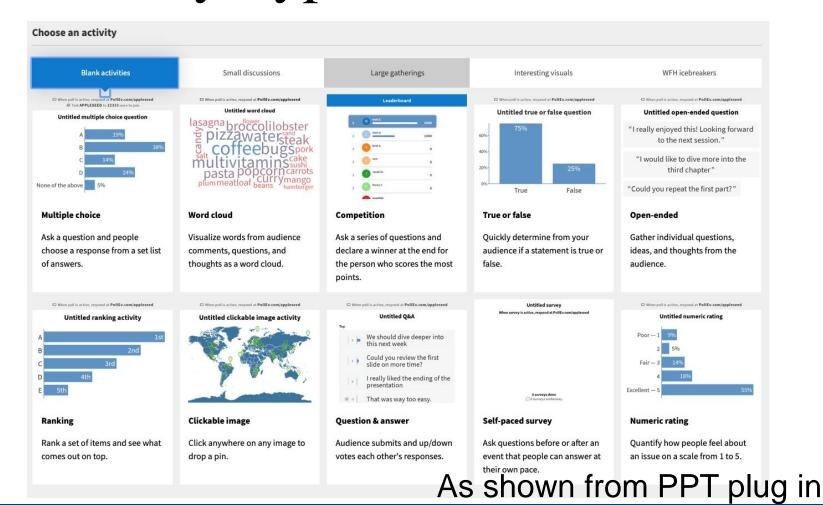
Account will be created

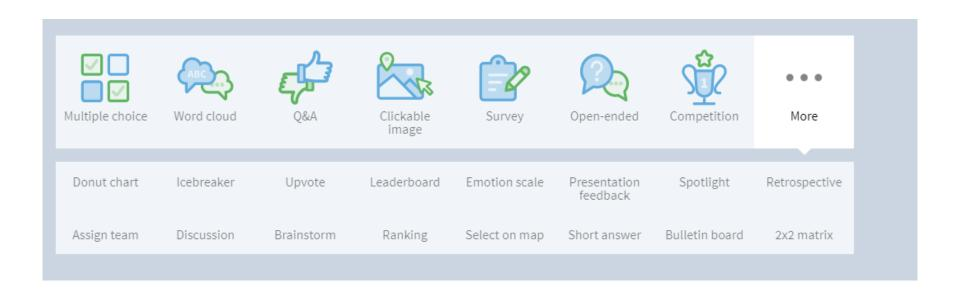
 Accounts as Presenters will be created for University Faculty and Staff

- Allows for Unlimited Responses to Activities
- Allows for Pinned Q&A questions
- Future Blackboard (LMS) Integration

ACTIVITY TYPES

Many Types of Activities





As shown from web site

USING POLL EVERYWHERE FROM THE WEB

Support and Tips



Jun 4, 2021 - Introducing the new organization system

 \bigcirc

Aug 17, 2021 - A reflection: our anti-racism product donation program one year later

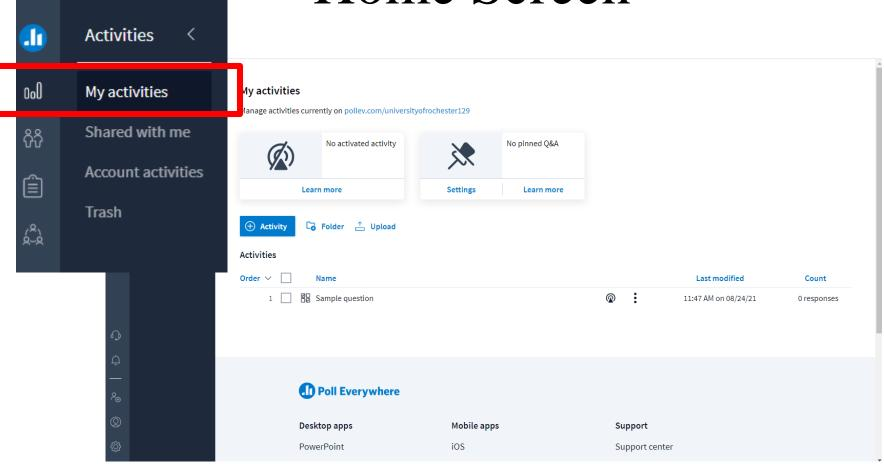


Aug 16, 2021 - Poll Everywhere's pledge to diversity, equity and inclusion

20mova

CREATE ACTIVITIES ON THE WEB

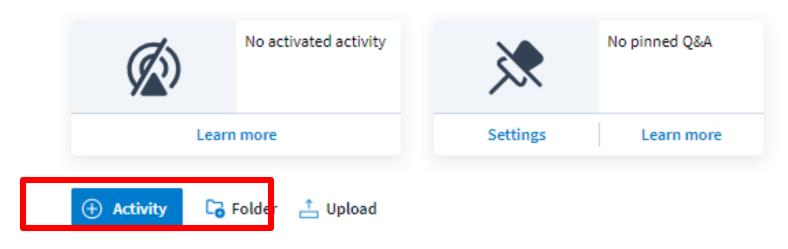
Home Screen



+Activity

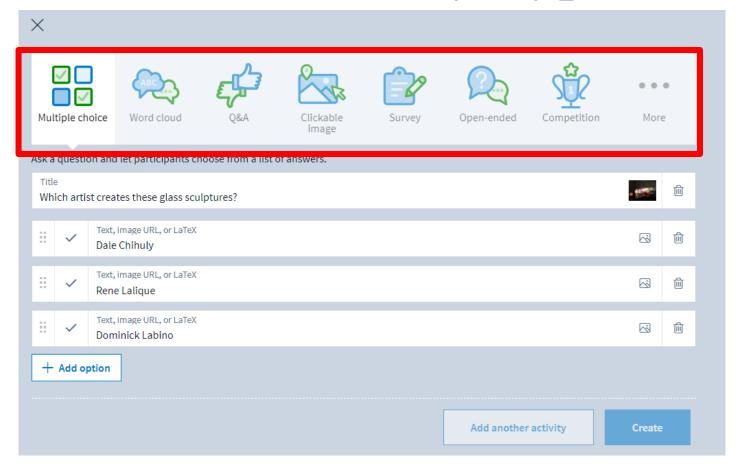
My activities

Manage activities currently on pollev.com/lisabrown528

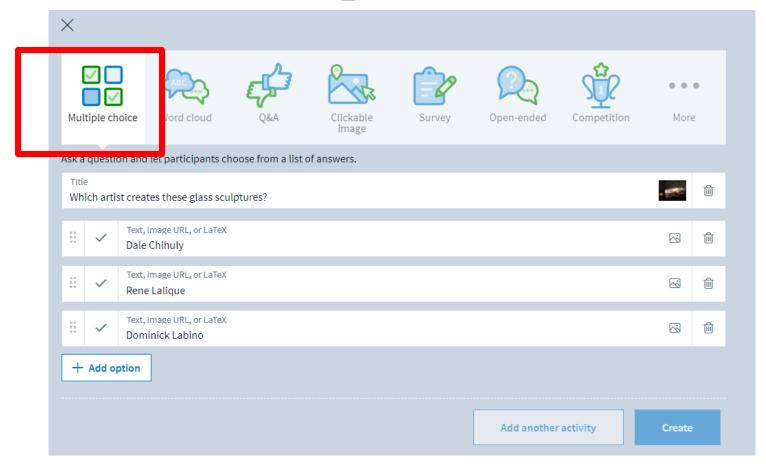


Activities

Select Activity Type



Multiple Choice



Respond at PollEv.com/universityofrochester129

Text UNIVERSITYOFROCHESTER129 to 37607 once to join, then A, B, or C

What artist created these glass sculptures?



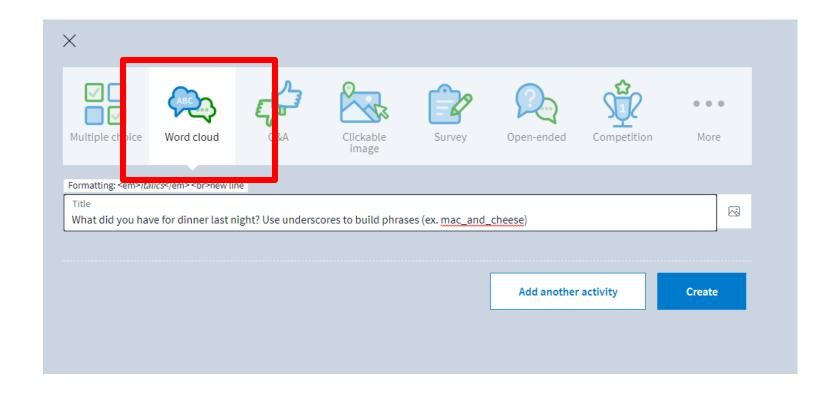
Dale Chihuly **A**

Dominick Labino **B**

> Rene Lalique **c**

Powered by Poll Everywhere

Word Cloud



Respond at PollEv.com/universityofrochester129

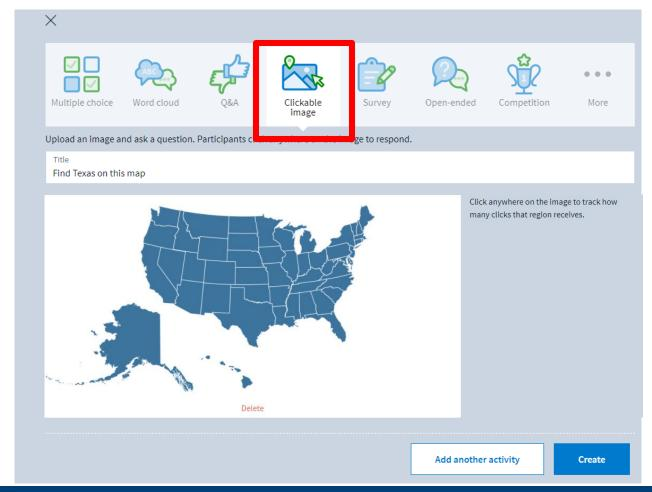
Text UNIVERSITYOFROCHESTER129 to 37607 once to join, then text your message

What did you have for dinner last night? Use underscores to build phrases (ex. mac_and_cheese)

No responses received yet. They will appear here...

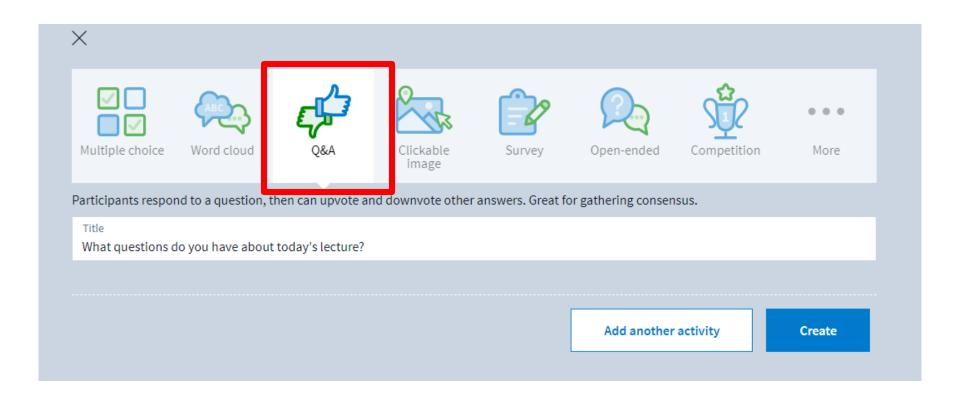
Powered by Poll Everywhere

Clickable Image





Q&A



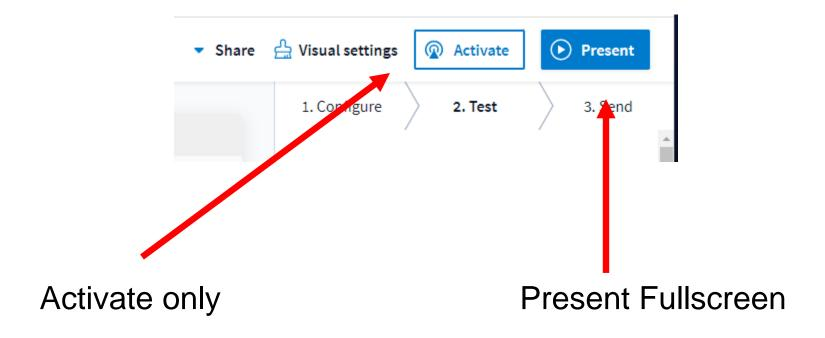
Respond at PollEv.com/universityofrochester129 What questions do you have about today's lecture? Top What is the formula for acceleration Do sound waves generate hear 0

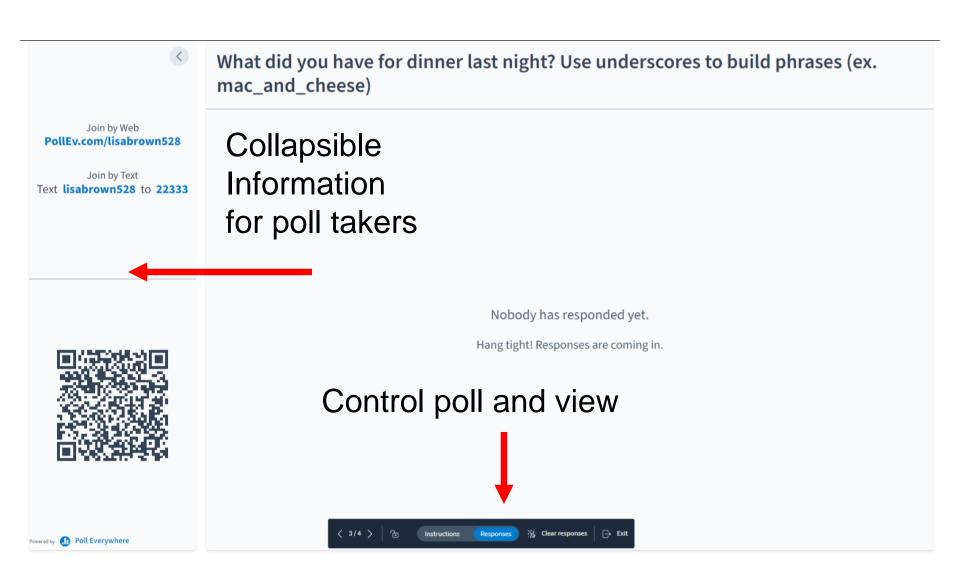




PRESENT FROM THE WEB

Present your Poll





Let's Try It! Get the app or go to the web site



Poll Everywhere 4+

http://pollev.com/lisabrown528

Poll Everywhere

Designed for iPad

#49 in Business

**** 4.8 • 2.9K Ratings

Free · Offers In-App Purchases



On the app

lisabrown528

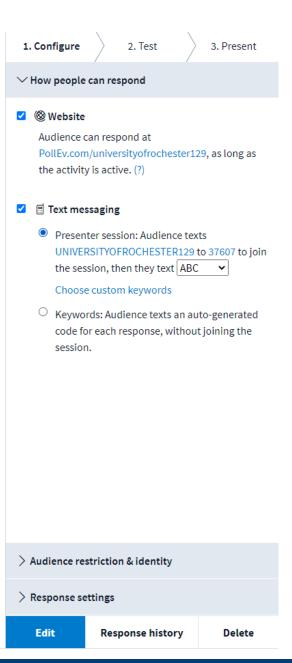
Install

★★★★★ 1.226 .

ACTIVITY SETTINGS

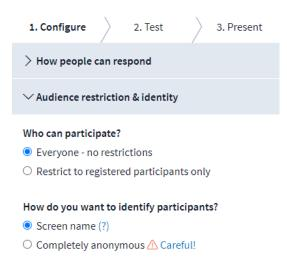
How Respond

- Web
- Text (not recommended)
 - May want to turn this off in your Settings.
 - Not available for all activity types



Restrictions

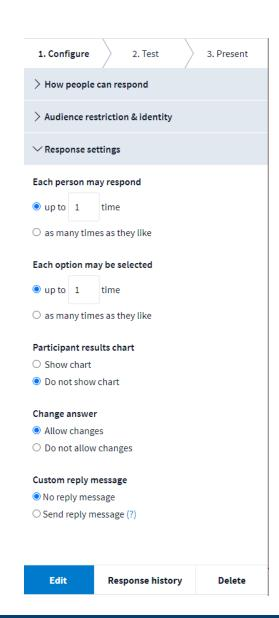
- Who can participate
 - Everyone no login required (recommended)
 - Restricted login required and you must register your participants
- How identified
 - Screen name or anonymous
 - Note: anonymous cannot be undone.





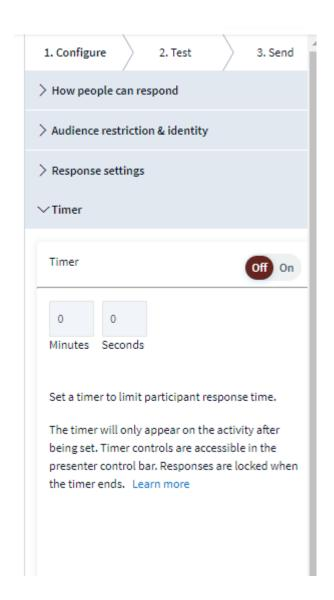
Response Settings

- How many times can a person respond?
- Can they change their response?
- What results to display?



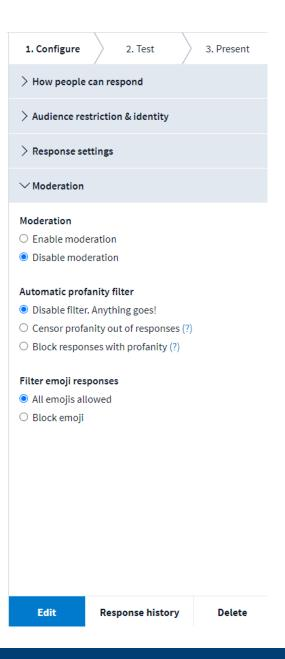
Timer

How long to allow responses

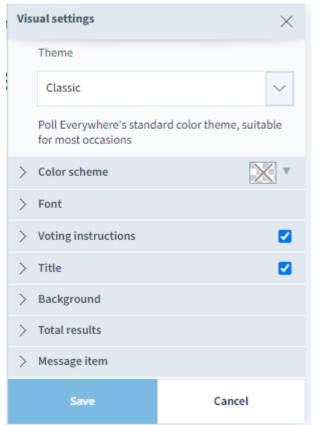


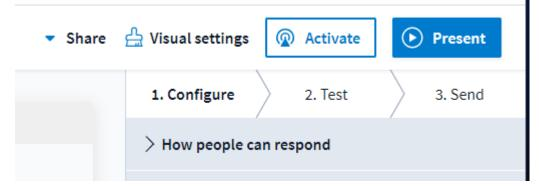
Moderation Word Cloud and Q&A

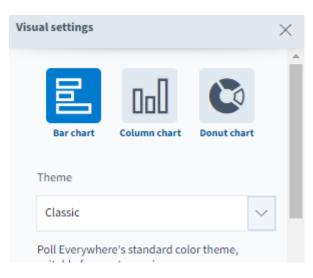
 Decide if you want to moderate text based responses

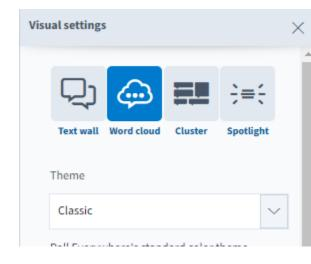


Visual Settings



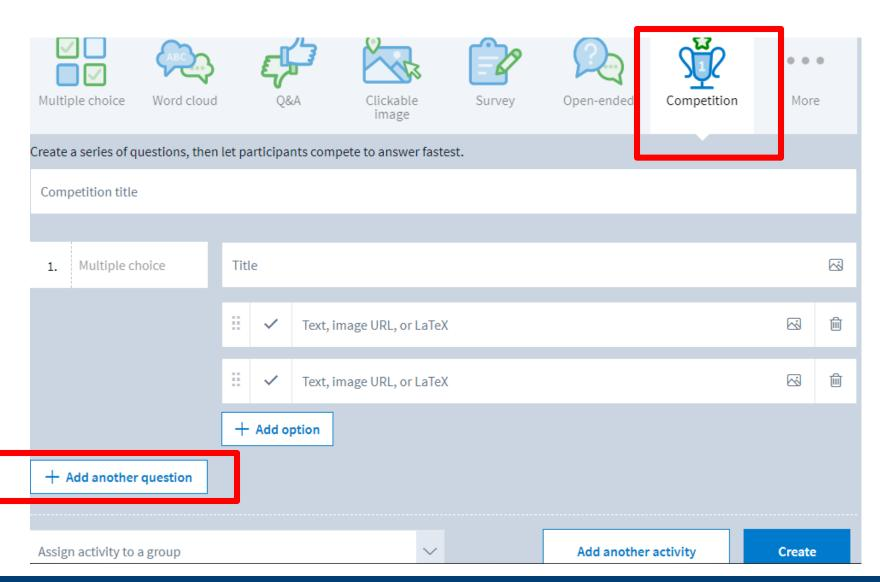




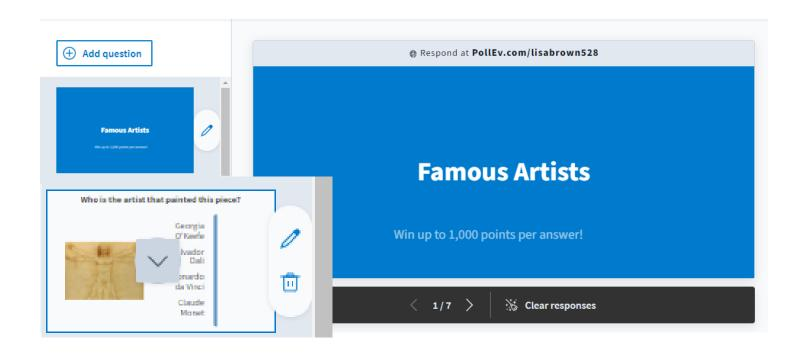


Activity: Competition

- Multi-question series
- All multiple choice questions
- Leaderboard functionality



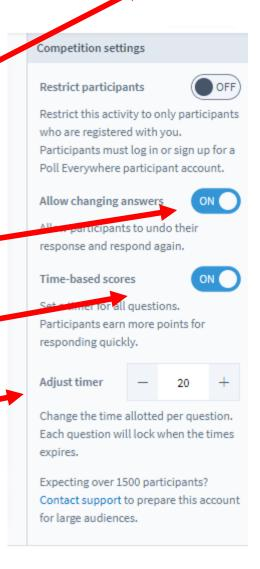
Build set of Activities





- Start the Competition
- Changing Answers
- Scoring

Timer



Let's Try It! Get the app or go to the web site



Poll Everywhere
Poll Everywhere
Pasigned for iPad

Designed for iPad

#49 in Business

4.8 • 2.9K Ratings

Free · Offers In-App Purchases

http://pollev.com/lisabrown528



On the app

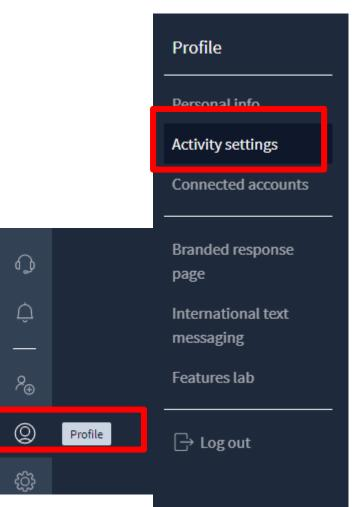
lisabrown528

Install

★★★★★ 1.226 .

Settings

- All of the settings mentioned can be set for individual activities
- Or you can set them for your account



Activity Template

Template activity

Choose the activity you would like to set as a template.

Activities

Activity settings

Template activity (?)

Set

Use an existing activity's visual settings as a template. Settings will be applied to all future activities. Select the activity you want to use as a template, then choose 'Save'.

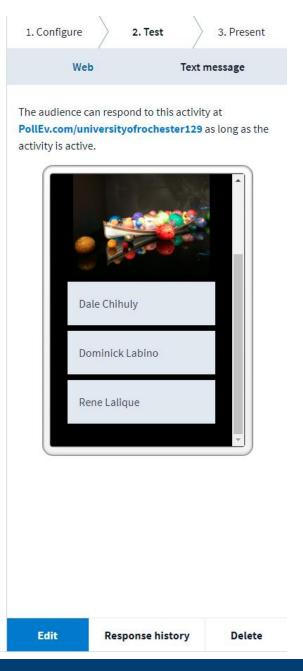
Name ∨
Find Texas on this map
Place these in order from smallest to largest
Sample question
What artist created these glass sculptures?
What did you have for dinner last night? Use und
 What questions do you have about today's lecture?

Cancel

Select

Test your Activity

See how it works

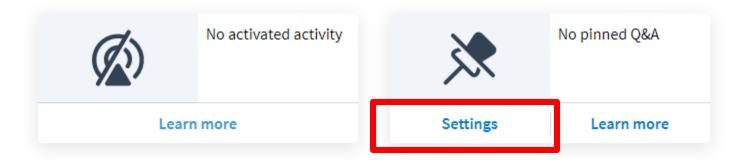


HAVING MULTIPLE ACTIVITIES AT ONCE

Pinned Questions

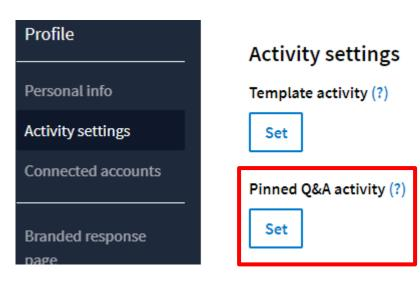
My activities

Manage activities currently on pollev.com/lisabrown528

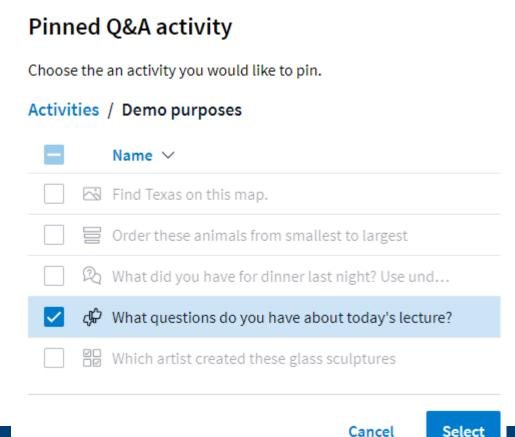


- You can take a Q&A question and pin it
- Click Settings

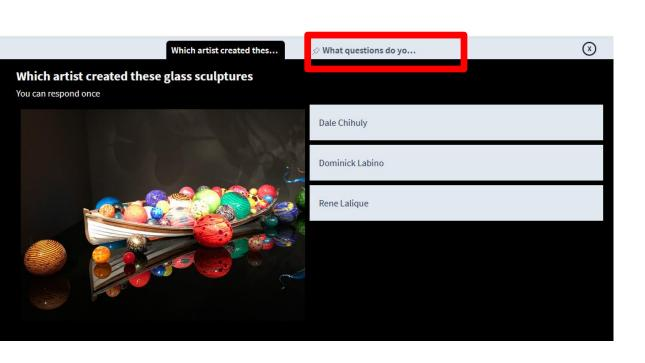
Choose Activity to Pin

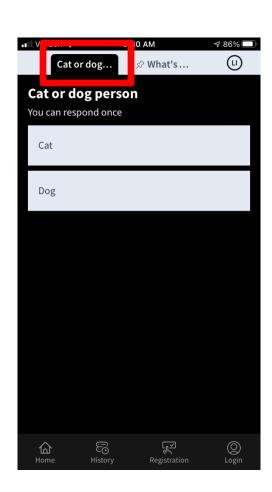


 Make sure you scroll down and click SAVE on the Setting page



Participant Perspective

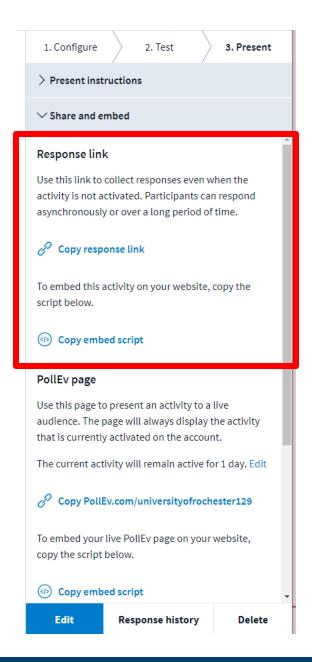




ASYNCHRONOUS USE OF POLL EVERYWHERE

Asynchronous Responses to Single Activity

- Use the link or embed
- Poll activity does not need to be activated for these to work
- Lock the activity if you want to stop collecting responses



Link Version

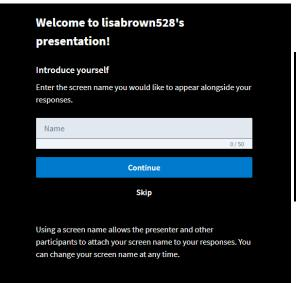
1

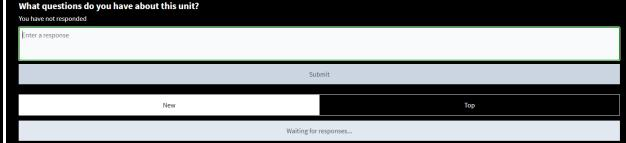


Questions about this unit

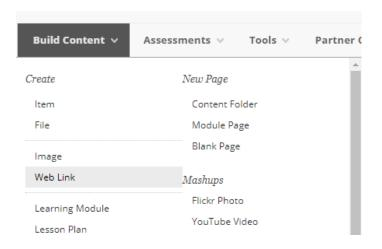
Use this link to enter any questions about this unit before our next in-person class.

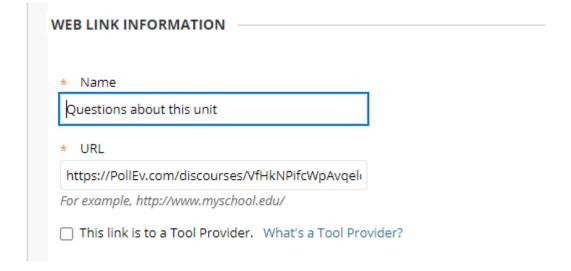
If a classmate has already asked the same or similar question, use the "thumbs up" feature to add your vote.





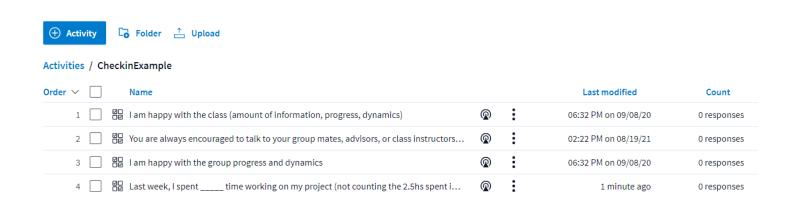
How to...



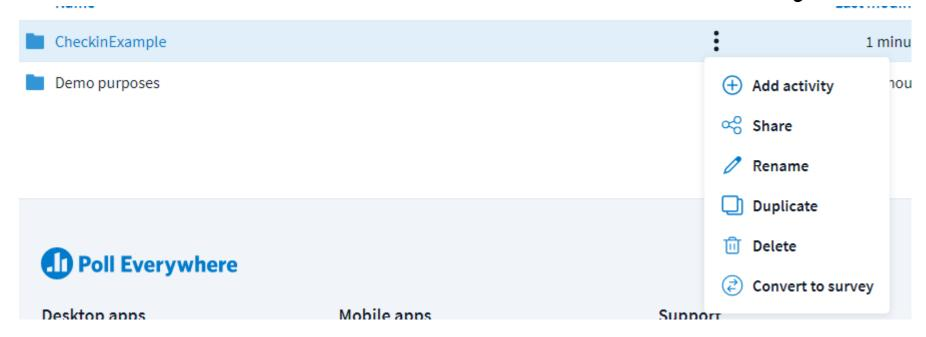


Asynchronous Responses to Multiple Questions (Survey)

- Start by creating a folder
- Create your individual activities in the folder



Convert the folder to a Survey



Activities



Survey settings

Show questions on single page



Survey questions show on a single page rather than individual pages.

Allow changing answers



Allow participants to undo their response and respond again.

Limit responses per person



Each activity has a limit on the number of responses it can receive. Letting people respond more than once may trigger this limit sooner.

Responses per person



1

Change the number of times a participant may respond to this activity.

Anonymous participation



Allow participants to respond without their identities being revealed, even if they are registered with your account. You will not be able to correllate anonymous responses from the same participant with any other responses from the same participant. Anonymous activities are also excluded from certain reports.

Once an activity is made anonymous, the change cannot be undone.

Restrict participants



Restrict this activity to only participants who are registered with you. Participants must log in or sign up for a Poll Everywhere participant account.

Survey Settings

Share the Survey



- No need to activate
- Lock the survey when you want to stop collecting responses

4 questions

1. I am happy with the class (amount of information, progress, dynamics)

You can respond once

agree

neutral

disagree

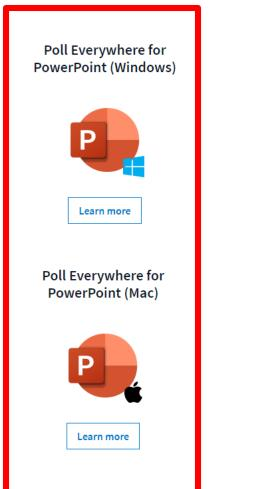
2. You are always encouraged to talk to your group mates, advisors, or class instructors about any issue that come up in class or your research group. Is there any issue within your group or the class that should be addressed but you're not sure how to go

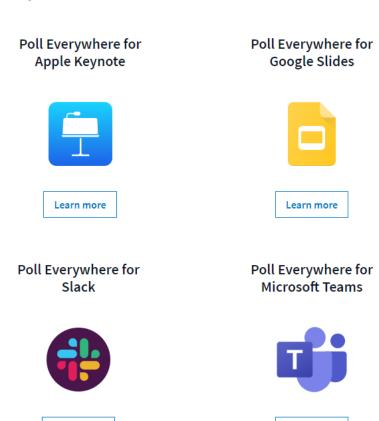
You can respond once

INTEGRATING POLL EVERYWHERE

Choose your Platform

Learn more





https://www.polleverywhere.com/app

Learn more

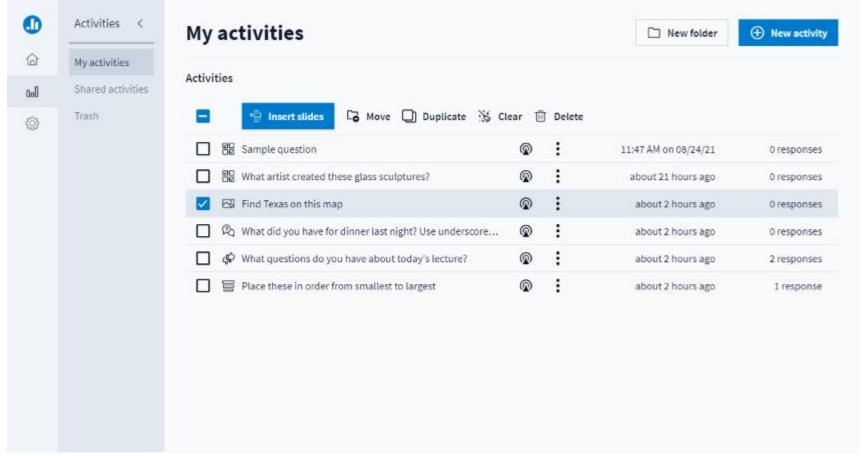
Within Powerpoint

- Macintosh download and install a separate application
- Windows download and install a Powerpoint plug-in

Must be logged into the application/plug-in

INSERT POLLS INTO SLIDES

From Powerpoint Choose Activity and Insert slides



Do Not Edit the Notes

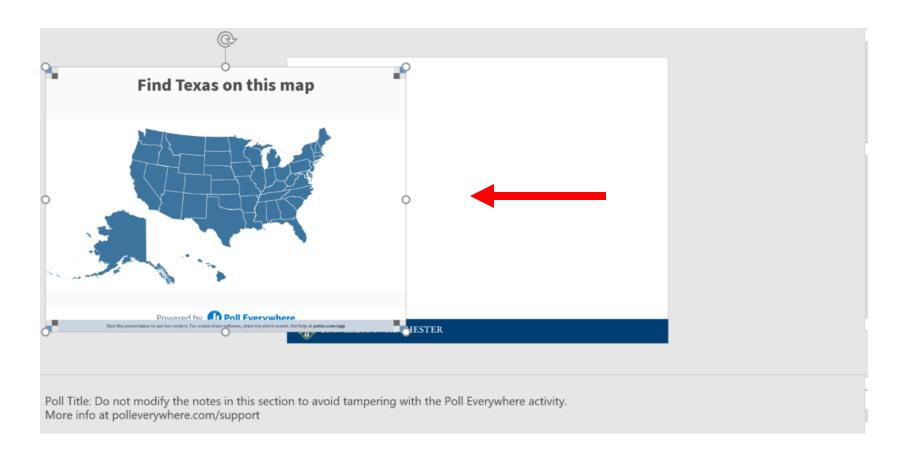


Poll Title: Do not modify the notes in this section to avoid tampering with the Poll Everywhere activity. More info at polleverywhere.com/support

Do Not Cover the Poll Info



Do Not Shift Off the Slide



- Polls will activate when you present
- Must be in Slide Show Mode
- You must be logged into the Poll Everywhere presenter app (Mac) or the Poll Everywhere ribbon in Powerpoint (Windows)
- Installed in classrooms at
 - River Campus
 - School of Nursing

Getting Started Workshops

- **-** Getting Started: Blackboard Basics
 - August 8, 2023 10am 11am
- Getting Started: Using the Blackboard Course
 Template to Organize your Course
 - August 9, 10am- 11am

Getting Started Workshops

- Getting Started: Collecting Assignments, Projects, and Presentations Online
 - August 16, 2023 10am 11am
- Getting Started: Facilitating Student Discussion and Interaction
 - August 17, 2023 10am 11am
- Getting Started: How to Create and Facilitate an Online Exam,
 Test, or Quiz
 - August 22, 2023 10am 11am
- Getting Started: Planning to use the Blackboard Grade Center
 - August 24, 2023 10am 11am

Additional Workshops in August

- Add Interactivity to your Class: Poll Everywhere
- How-to Pre-Record and Deliver Video Content to your Students
- How to Facilitate a Live, Interactive Zoom Session
- Collaborative Annotation using Perusall
- Building Community in your Course with Yellowdig
- Enhancing your Discussion and Student Interaction using VoiceThread
- Improve the Accessibility of your Course with Ally
- How to Use Padlet: A Digital Discussion Board
- Qwickly Tools for Attendance and Course Management
- Enhancing your Discussion and Student Interaction using Harmonize
- Repurpose, Reuse & Upcycle Video Content with PlayPosit! (Sept)

Getting Help

Online Documentation

https://tech.rochester.edu/services/learning-management-system/

Upcoming Workshops

http://rochester.edu/online-learning/

Reach Out!

Blackboard Support Digital Instructional Design Support

UnivITHelp@Rochester.edu

275-2000

THANK YOU QUESTIONS?